Prevention



The questions on this card will prompt you to think about how you can put measures in place to prevent a fire in the first instance.

| Tha | atch ov | owner's challenge | | |
|--|---------|-------------------|----|--|
| Alls. | | Yes | No | |
| Do you have a fire proof box to keep your important documents Consider keeping them in a readily accessible fire proof be | | | | |
| Do you have smoke detectors fitted? See page 12 | | | | |
| Do you have a fire escape plan? See page 12 | | | | |
| Have you considered items to be salvaged by the fire service in event of a fire? Keep a list of your most valuable and personal possession easily available, but in a safe place | | | | |
| Do you know where your local fire hydrant is? H This will usually be sited on the footpath/highway | | | | |
| Do you have a marker (house name plate) to identify your properties. If your house is set back off the main road, if possible help to find you by standing at the side of the main road | - | | | |
| Do you check that contractors have adequate public liability insurance? Ask for their details | | | | |
| Do you have an outside tap and long garden hose that you can in the event of a small fire? See page 15 | use | | | |

Maintenance



The questions on this card will prompt you to think about putting regular maintenance checks in place to prevent a fire in the first instance.

| | Thatch ow | owner's challenge | | |
|--|-----------|-------------------|-------------|--|
| | | Yes | No | |
| Do you regularly sweep your chimney? Refer to your insurer's guidelines as they may vary. As a general rule sweep twice a year. See page 1 | 11 | | | |
| Do you burn seasoned wood? See page 6 and 16 | | | | |
| Is your flue outlet less than 1.8m from the thatch ridge? Consult with your insurers. Q See page 7 | | | | |
| Have you ever had your chimney inspected? Refer to your insurance guidelines. See page 16 | | | | |
| Have you had your spark arrestor cleaned recently? It could be blocked by soot, tar, and nests. See p | age 8 | | | |
| Do you have heat sensors fitted into the thatch at chimney or stovepipe monitors? Consult your insurers. See page 8 and 10 | level | | | |
| Do you check all tradespeople (painters/plumbers/electricia have experience/understanding of the potential risk of fire in See page 14 | , | | | |
| Is your electrical wiring (internal/external light fittings) regularly checked by a qualified electrician? See page 13 | | | | |
| Are all new installations of electrical wiring fitted by a qualified electrician? See page 13 | | Continued | d overleaf. | |

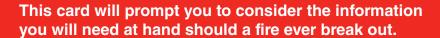
Maintenance continued...



The questions on this card will prompt you to think about putting regular maintenance checks in place to prevent a fire in the first instance.

| Thatch owner | tch owner's challenge | |
|-----------------------------|-----------------------|--|
| Ye | s No | |
| | | |
| | | |
| | | |
| be logs | | |
| _ | | |
| | | |
| er's Challeng I to take. | e please | |
| | | |
| | | |
| | | |
| | | |
| | | |
| | | |
| | be logs | |

In the event of a fire







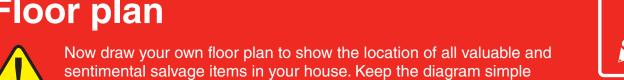
Thatch owner's challenge

| 999 - Details to ass | ist the Control Operator |
|--|---|
| What is your full add | ress and postcode? |
| Any landmarks or di | rections to assist in locating your property? |
| What is the best rou | e for a fire engine; are there any access issues? |
| Identify any possible | hazards (overhead electrical cables, wells, cellars, or gas, |
| oil, or oxygen cylinde | ers) |
| | Control Operator if your property is thatched, whether a fire, and where your marker is (house name plate). |
| | n fire, and where your marker is (house name plate). |
| Useful numbers Home buildings ins | n fire, and where your marker is (house name plate). |
| Useful numbers Home buildings ins | a fire, and where your marker is (house name plate). |
| the thatch is or Useful numbers Home buildings ins | surance details Telephone number |
| the thatch is or Useful numbers Home buildings ins Insurer Policy number Home contents ins | surance details Telephone number |
| the thatch is or Useful numbers Home buildings ins Insurer Policy number Home contents ins Insurer | surance details Telephone number urance |
| the thatch is or Useful numbers Home buildings ins Insurer Policy number Home contents ins Insurer | surance details Telephone number urance Telephone number Telephone number |

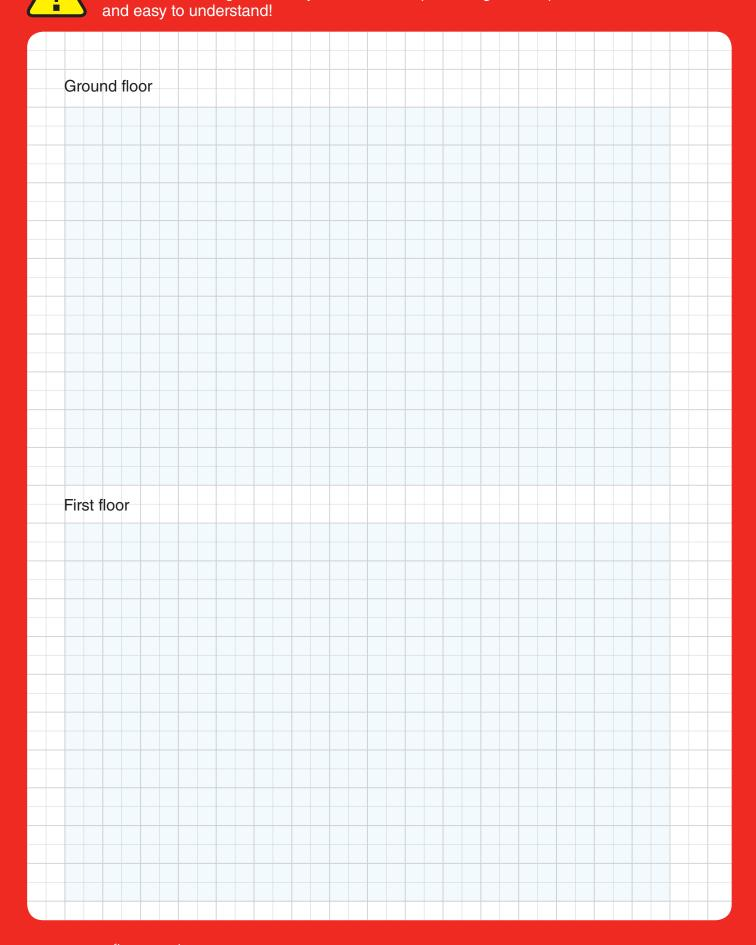
Continued overleaf...



Floor plan







At the scene of a fire





| | Thatch owner's | challenge |
|---|-----------------|-----------|
| Location of utilities | | |
| Gas - main valve | | |
| Electricity | | |
| Water - main stop cock | | |
| Oil/LPG tank - isolating valve | | |
| Location of water supplies (fire hydrant/river/pond/swimr | ming pool, etc) | |
| | | |
| | | |
| Location of roof/loft access | Yes | No |
| Is the roof close boarded or Dorset model? See page 9 | | |
| Is Asbestos present? | | |
| Attic - is the roof void open to adjacent properties? | | |
| Where is your loft access? (If applicable) | | |